

FACTSHEET

## 27/12/2021

**BENEFICIARIES ENROLLED IN** 

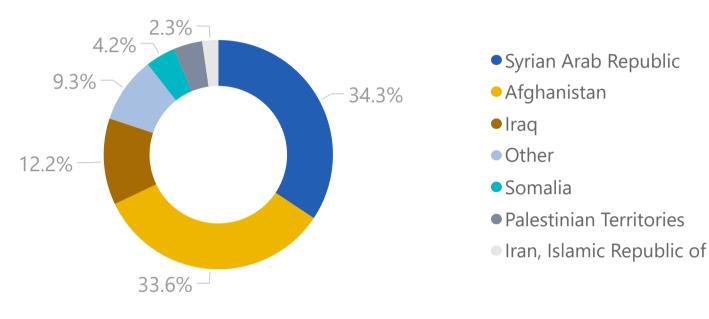
HELIOS

34101

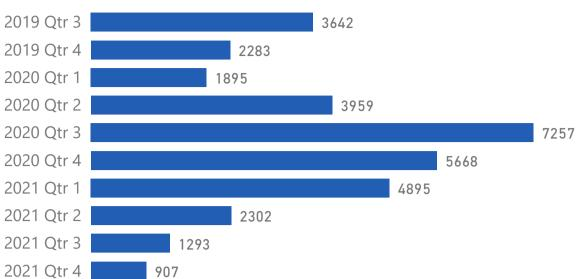
SINCE THE BEGINNING OF PROJECT IMPLEMENTATION

## SITES 36.45% **ESTIA** 32.34% RIC 17.20% IOM HOTELS 14.02%

## ENROLLMENT PER COUNTRY OF ORIGIN



## AGE OF THE ENROLLED HELIOS POPULATION 2,000 1,500 Beneficiaries 1,000 500



### ENROLLMENT PER GENDER

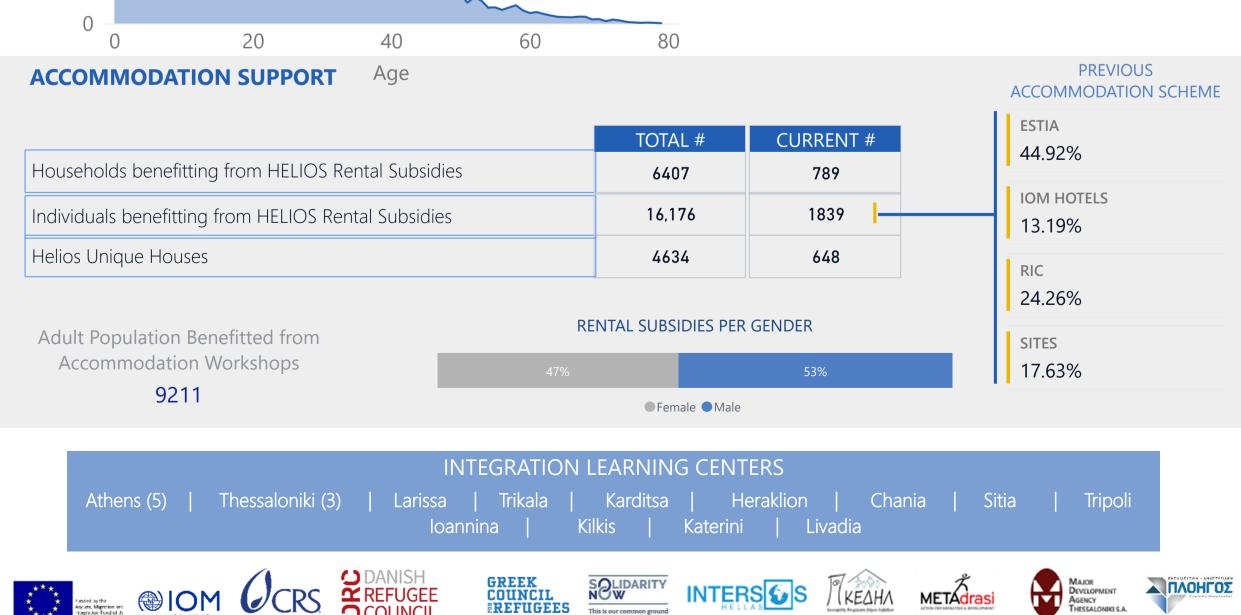
46%	54%

● Female ● Male

#### ENROLLMENT PER REGION

Attica10513Central Macedonia6802North Aegean5717Epirus2187Central Greece1983Thessaly1426Eastern Macedonia and Thrace1133South Aegean1104Western Macedonia1054Crete949Peloponnese847West Greece386Total34101		
North Aegean5717Epirus2187Central Greece1983Thessaly1426Eastern Macedonia and Thrace1133South Aegean1104Western Macedonia1054Crete949Peloponnese847West Greece386	Attica	10513
Epirus2187Central Greece1983Thessaly1426Eastern Macedonia and Thrace1133South Aegean1104Western Macedonia1054Crete949Peloponnese847West Greece386	Central Macedonia	6802
Central Greece1983Thessaly1426Eastern Macedonia and Thrace1133South Aegean1104Western Macedonia1054Crete949Peloponnese847West Greece386	North Aegean	5717
Thessaly1426Eastern Macedonia and Thrace1133South Aegean1104Western Macedonia1054Crete949Peloponnese847West Greece386	Epirus	2187
Eastern Macedonia and Thrace1133South Aegean1104Western Macedonia1054Crete949Peloponnese847West Greece386	Central Greece	1983
South Aegean1104Western Macedonia1054Crete949Peloponnese847West Greece386	Thessaly	1426
Western Macedonia1054Crete949Peloponnese847West Greece386	Eastern Macedonia and Thrace	1133
Crete949Peloponnese847West Greece386	South Aegean	1104
Peloponnese847West Greece386	Western Macedonia	1054
West Greece 386	Crete	949
	Peloponnese	847
Total 34101	West Greece	386
	Total	34101

# NEW ENROLLMENTS PER QUARTER

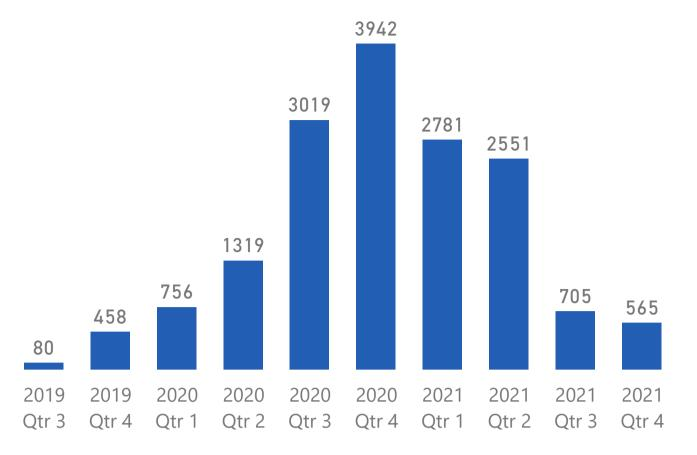


**EREFUGEES** 

REFUGEE COUNCIL Fanded by the Aquire, Migration and Integration Fund of Ji Sumpose future on the State of Sta

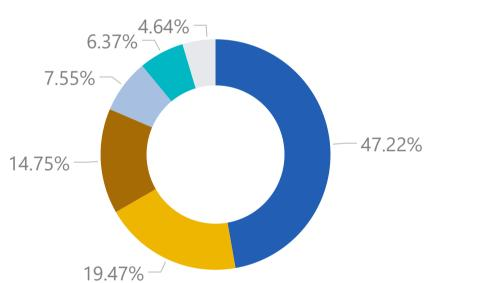


#### BENEFICIARIES WITH NEW LEASE AGREEMENTS PER QUARTER



#### **INTEGRATION MONITORING**

Number of Sessions



#### TYPE OF SUPPORT PROVIDED

- Administrative
- General daily challenges
- Medical
- School enrollments
- Community interaction
- Other

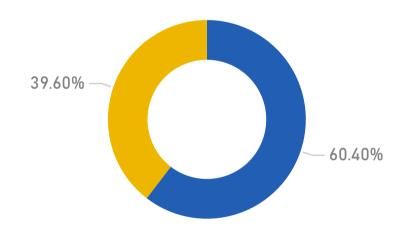
## DISTRIBUTION OF BENEFICIARIES WITH LEASE AGREEMENTS PER REGION

Attica	51.24%
Central Macedonia	18.68%
Crete	6.53%
Epirus	5.74%
North Aegean	3.68%
West Greece	3.39%
Thessaly	2.65%
Central Greece	2.39%
South Aegean	2.13%
Western Macedonia	1.46%
Eastern Macedonia and Thrace	1.12%
Peloponnese	0.98%

### **INTEGRATION COURSES**

Enrollments 6520 912

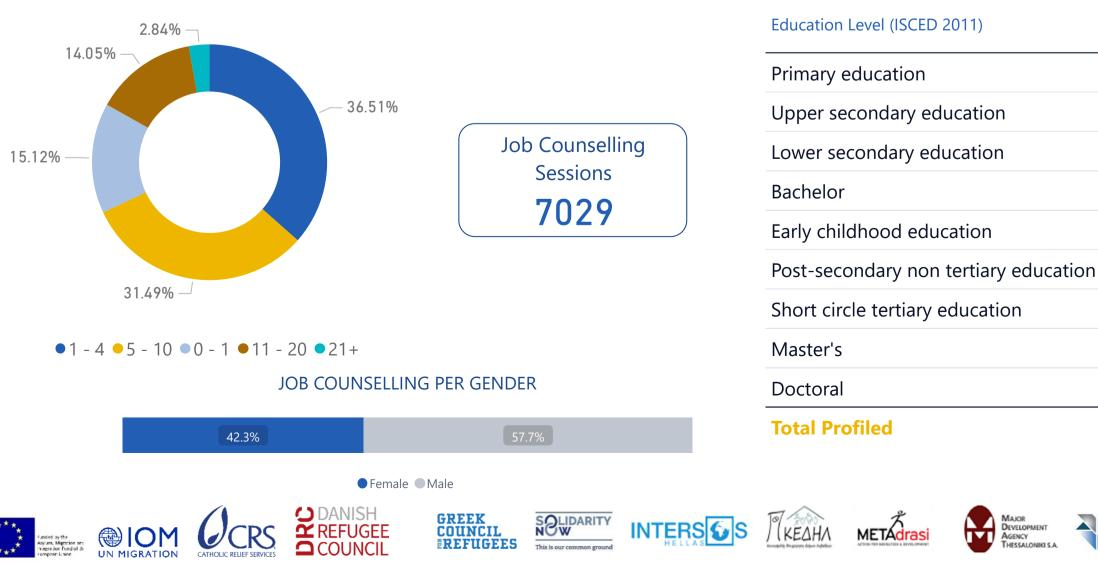
## EDUCATION MODALITY



● E-LEARNING ● IN PERSON

## **EMPLOYABILITY SUPPORT**

#### YEARS OF PROFESSIONAL EXPERIENCE



SKILLS PROFILING RESULT - EDUCATION LEVEL

#

▼

1059

1027

974

674

655

115

64

40

2

4610

**ΠΛΟΗΓΟΣ**